

THE GLASS COLLECTION

This collection features large format laminated glass decorative panels which can be backlit.

The applications include walls, wet environments, furniture, interior doors, kitchens, sinks, and tubs.

The images in these panels are highly aesthetic and full of depth thanks to the Superscan HD system used.

It's possible to customize the design and measurements of our panels.

They are made with safety glass which has a high impact resistance.


The installation and handling method is similar to large-format porcelain slabs and they are workable on site.

If you have any questions please visit our showroom or give us a call.



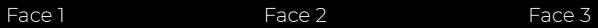
2905 NW 79th Ave, Doral, Florida 33122 (305) 436-8171








ANTARTICA








BORA BORA










ORION





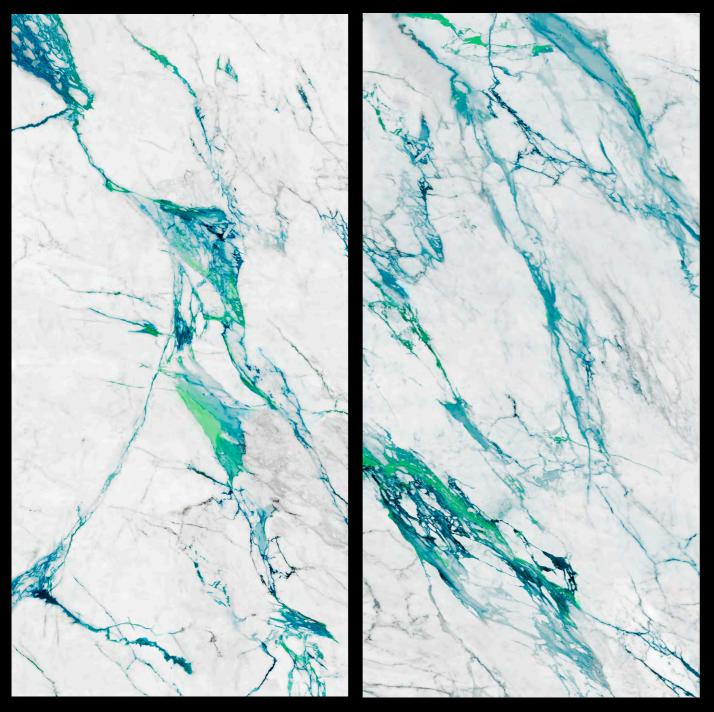
SCUDERIA RED





SCUDERIA YELLOW






Face 1 Face 3


ERIS






Face 2

ERIS





ALABASTRO





BERMUDA







GARGANTUA


58 X 118 X 1/3"



- ACP 3

Face 1

Face 2



Face 1 Face 2

NOAH











QUARTZ-WOOD














Face 1 Face 2

STARDUST






Face 1 Face 2

VADOO







Face 1 Face 2

VOLCANO







AGATA MIX










PATCHOULI







Face 1 Face 2

MALLOY

